











DTB20RT

This telescopic platform has a very low centre of gravity, resulting in excellent stability and outstanding lifting performance. It is equipped with a fuel-saving diesel engine and 4 drive wheels integrated into the axle for improved offroad performance.

STANDARD EQUIPMENT

- Modular design with high compatibility of pieces within the whole range
- Proportional controls
- Thumb rocker steering
- Flashing light
- Horn
- · Hour counter
- Harsh Environment Kits
- 12V DC Auxiliary Power

BASKET

- Self levelling platform
- Rotating basket +/-90°
- Power to platform

PERFORMANCE

- Front oscillating axles to match the terrain irregularities granting optimal adherence to the ground
- · 2 Wheels Steering
- · Four-wheel drive
- · Positive traction four wheel drive
- · 360° rotation (continuous)
- · Integral Integrated Special Drive Axle

ENGINE

- Stage V engine (Stage IIIA available upon request)
- · Auto Engine Fault Shutdown
- · Anti-reverse Engine Device
- Anti-restart Engine Protection
- · Hydraulic oil radiator

SAFETY

- · Drive enable system
- Platform load sense system
- · On-board diagnostics system
- · Tilt indicator with alarm
- · Crushing protection
- Emergency lowering system

STANDARD EQUIPMENT







Large Events









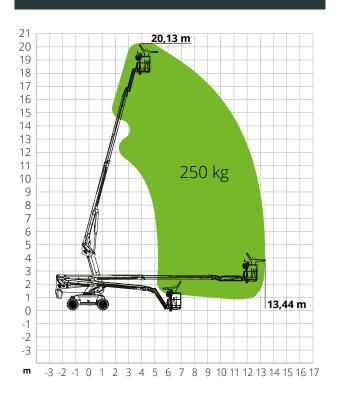




DTB20RT

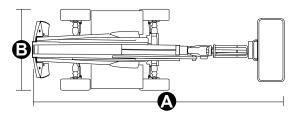
Max. working height	20.13 m
Max. basket height	18.13 m
Max. reach	13.44 m
Max. platform load capacity	250 kg
Max. Occupants	2
Max. gradeability (stowed)	35%
Max. working slope	X-5°/Y-5°
Max. wind speed	12.5 m/s
Turning radius (outside)	4.49 m
Turning radius (inside)	2.92 m
Turret rotation (continuous)	360°
Jib type	Regular
Jib length	1.5 m
Jib movement	-
Jib vertical rotation	132°
Basket width	0.79 m
Basket length	1.83 m
Basket rotation	180°
Total weight	7,900 kg
Travel speed (closed config.)	6.0 km/h
Travel speed (working config.)	1.1 km/h
Tyres	315/55D20
Engine	Kubota D1105/18kW
Diesel tank capacity	115
Hydraulic tank capacity	145 l
Electrical system	-
Emergency power system	-
Transmission	Hydrostatic

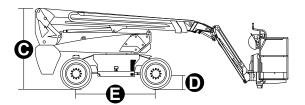
LOAD CHART



DIMENSIONS

A Platform length	9.51 m
Platform length (transport)	9.51 m
Platform width	2.33 m
Platform width (transport)	2.33 m
Platform height	2.49 m
Platform height (transport)	2.49 m
Wheelbase	2.30 m
Tailswing	1.30 m
Ground clearance	0.31 m





STANDARDS COMPLIANCE: EN 280, ANSI/SAIA A92.20



www.**magnith**.com



the purposes of information and subject to change without notice.